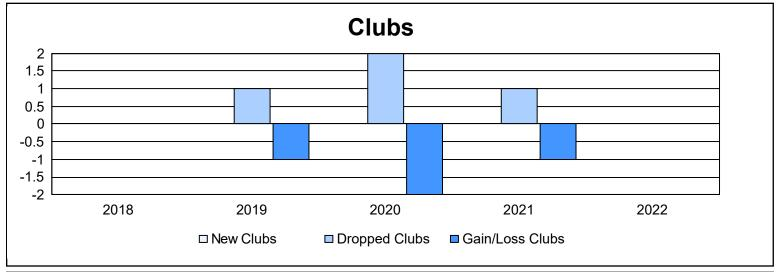
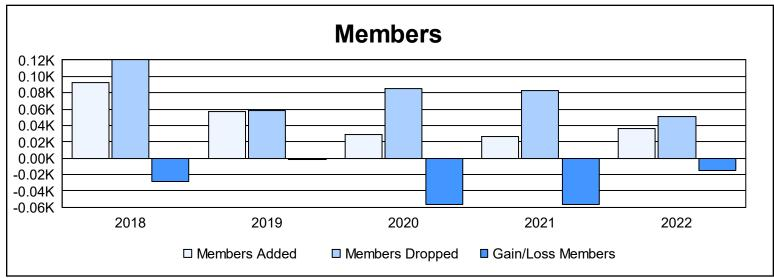
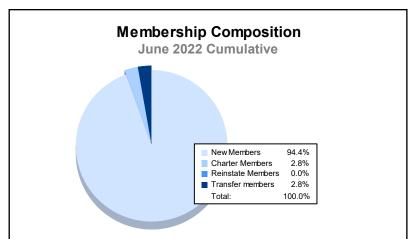
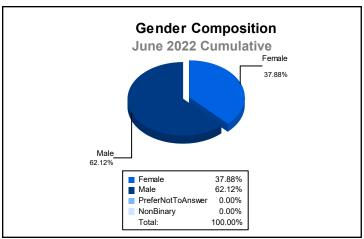
District 109 B As of June 2022 Cumulative

Year	New Clubs	Dropped Clubs	Gain/ Loss Clubs	New Members	Charter Members	Reinstate Members	Transfer Members	Total Member Added	Total Members Dropped	Gain/ Loss Members
2017-2018	0	0	0	67	2	22	1	92	120	-28
2018-2019	0	1	-1	48	0	4	5	57	58	-1
2019-2020	0	2	-2	26	0	1	2	29	85	-56
2020-2021	0	1	-1	22	0	3	1	26	83	-57
2021-2022	0	0	0	34	1	0	1	36	51	-15
Average	0	1	-1	39	1	6	2	48	79	-31









MBR0065 Page 2 of 2 3/8/2023 9:26:34AM